

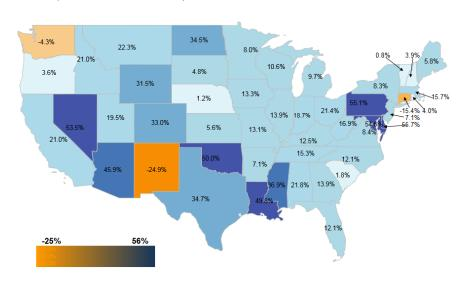
November 2015 in Review | A Monthly Recap of Critical Heavy Equipment Benchmarks

The EquipmentWatch INDEX[™] is a **free** monthly resource for critical thinkers in the **construction**, **lift truck**, **agriculture**, **and truck** industries to make better-informed heavy equipment decisions around price, market share, and equipment age metrics.

Construction Equipment

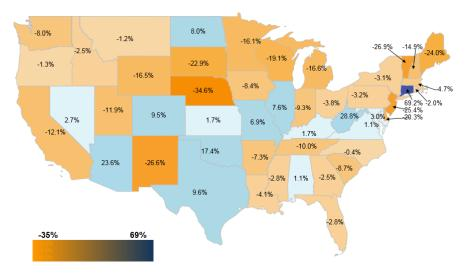
Price INDEX

A State Specific Measure of Monthly Price Differential (Resale Data)



Volume INDEX

A State Specific Measure of Monthly Sales Volume Differential (Resale Data)



EquipmentWatch INDEXTM November 2015 in Review | A Monthly Recap of Critical Heavy Equipment Benchmarks



Age Benchmarks, by Category					
	Average Age, Resale (yrs)			rage Age, tion (yrs)	
4-Wd Articulated Wheel Loaders	5.8	-1.0	14.2	-1.8	
Compact Track Loaders	4.1	-0.4	6.7	-0.6	
Crawler Mounted Hydraulic Excavators	5.0	5.0 -0.2		-0.9	
Crawler Mounted Compact Excavators	ounted Compact Excavators 6.7 -0.2		11.1	-0.3	
Electric Self Propelled Scissor Lifts	7.6	+0.1	9.8	-0.1	
I.C. Self-Propelled Telescopic Boom Aerial Lifts	8.8	+0.0	11.7	-0.4	
Single Drum Vibratory Compactors	7.4	+0.2	14.1	+0.4	
Skid Steer Loaders	4.6	-0.4	9.3	+0.0	
Standard Crawler Dozers	7.0	-0.3	19.1	-1.0	
Tractor-Loader-Backhoes	6.8	-0.3	11.9	-0.4	

Age Benchmarks, by Manufacturer					
		ige Age, le (yrs)	Average A	Age, Auction (yrs)	
Bobcat	5.1	-0.6	9.4	-0.5	
Bomag	7.5	+0.3	17.1	+1.6	
Case	6.0	-0.3	12.2	-1.6	
Caterpillar	6.8	+0.1	14.9	-0.2	
Deere	5.5	-0.4	11.4	+0.5	
Ditch Witch	7.8	-0.4	10.8	+0.2	
Genie	8.3	-0.1	10.3	-0.8	
Terex	7.4	-0.2	15.7	+1.0	
Ingersoll Rand	8.4	+3.5	11.2	+3.1	
JCB	4.7	-3.5	10.4	-0.2	
JLG	8.1	+0.3	11.6	+0.0	
Komatsu	7.5	+0.9	11.6	+0.8	
New Holland	6.9	-0.7	10.2	-0.2	
Skyjack	7.6	+1.2	9.3	-1.1	
Volvo	6.0	-0.6	7.4	-2.3	

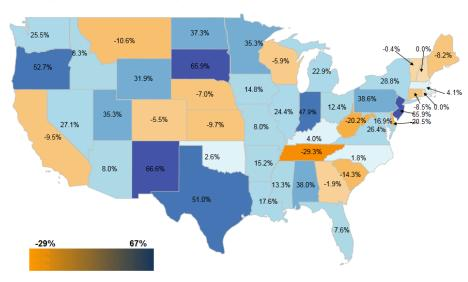


November 2015 in Review | A Monthly Recap of Critical Heavy Equipment Benchmarks

Lift Trucks

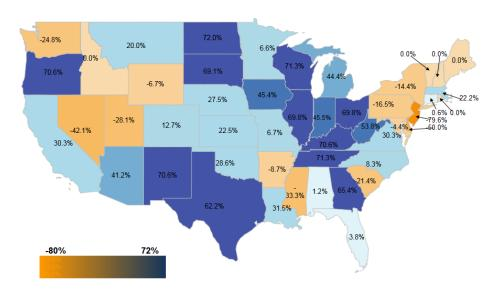
Price INDEX

A State Specific Measure of Monthly Price Differential (Resale Data)



Volume INDEX

A State Specific Measure of Monthly Volume Differential (Resale Data)



EquipmentWatch INDEXTM November 2015 in Review | A Monthly Recap of Critical Heavy Equipment Benchmarks



Age Benchmarks, by Category					
	_	Age, Resale rs)	Average Age, Auction (yrs)		
I.C. Cushion Tire Lift Trucks	9.0	-0.5	11.5	-1.5	
I.C. Pneumatic Tire Lift Trucks	8.4	-1.3	13.4	+0.9	
Cushion Tire Sit-Down Electric Lift Truck	8.8	+0.3	8.0	-7.6	
Straight Mast Rough Terrain Lift Trucks	6.9	-0.6	17.6	+0.6	
Telescoping Boom Rough Terrain Lift Truck	6.8	-0.6	10.7	+0.2	

Age Benchmarks, by Manufacturer						
	Average Age, Resale (yrs)		Average Auction (
Caterpillar	6.3	-0.3	14.3	+2.1		
Genie	7.2	+0.0	8.5	-0.8		
Gehl	6.6	-0.7	8.6	+0.2		
Hyster	9.8	-0.2	20.1	+3.6		
JLG	6.9	-0.6	8.9	-0.2		
Toyota	7.7	-0.2	11.1	-0.3		

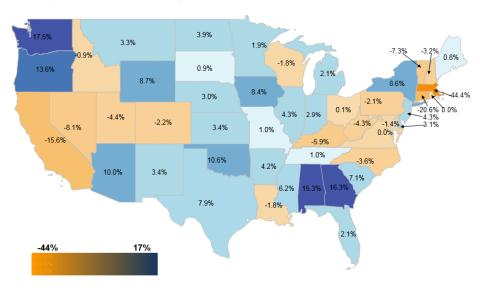


November 2015 in Review | A Monthly Recap of Critical Heavy Equipment Benchmarks

Agricultural Equipment

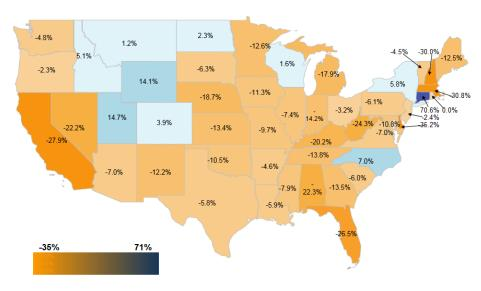
Price INDEX

A State Specific Measure of Monthly Price Differential (Resale Data)



Volume INDEX

A State Specific Measure of Monthly Volume Differential (Resale Data)



EquipmentWatch INDEXTM November 2015 in Review | A Monthly Recap of Critical Heavy Equipment Benchmarks



Age Benchmarks, by Category					
	Average Age, Resale (yrs)		Average Age, Auction (yrs)		
Auger Headers	8.6	-0.3	10.3	-1.0	
Balers	7.6	-0.3	11.1	+0.0	
Combines	6.0	-0.1	13.5	-1.6	
Corn Headers	7.5	-0.1	10.0	-1.0	
Draper Headers	4.1	+0.0	7.8	+1.9	
Grain Carts/Wagons	6.2	+0.2	11.0	+1.8	
Planters	7.4	-0.1	17.3	+7.5	
Self-Propelled Windrowers	6.3	-0.2	12.4	-3.6	
Track Tractors	5.4	-0.1	9.5	-0.3	
Wheel Tractors	5.7	-0.2	15.1	-2.4	

Age Benchmarks, by Manufacturer						
	Average Age, Resale (yrs)		Average Age Auction (yrs)			
Case IH	6.7	-0.2	11.3	-1.2		
Challenger	5.4	-0.1	7.2	-0.7		
Claas	6.5	+0.2	7.9	-2.1		
Deere	5.8	-0.1	15.1	-1.1		
Kinze	7.6	-0.3	15.8	+4.0		
Kubota	6.2	-0.1	8.6	+0.7		
Massey Ferguson	6.3	-0.1	20.2	-0.2		
New Holland	8.2	+0.0	10.2	-2.3		

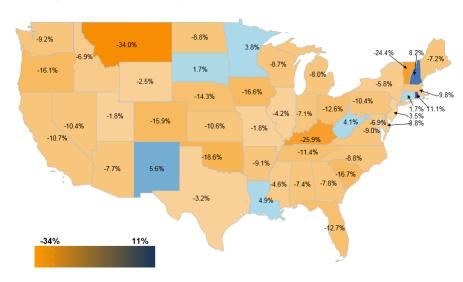


November 2015 in Review | A Monthly Recap of Critical Heavy Equipment Benchmarks

Commercial Trucks

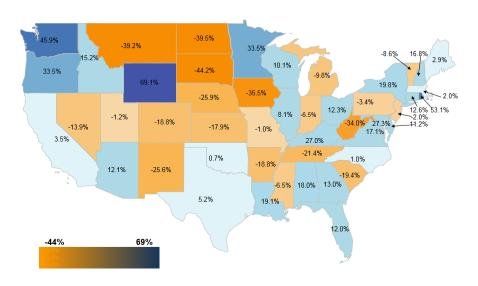
Price INDEX

A State Specific Measure of Monthly Price Differential (Resale Data)



Volume INDEX

A State Specific Measure of Monthly Sales Volume Differential (Resale Data)









Age Benchmarks, by Category						
	Average Age, Resale Average Age, (yrs) Auction (yrs)					
Heavy Duty	5.0	-0.1	10.8	-1.2		
Medium Duty	4.2	-1.1	8.5	-1.9		
Light Duty	2.2	+1.0	10.5	+1.8		

Age Benchmarks, by Manufacturer						
	Average Age, Resale (yrs)		Average Age, Auction (yrs)			
Freightliner	4.4	-0.9	12.9	+0.8		
International	5.2	+0.0	9.5	-0.1		
Kenworth	3.7	-0.8	12.5	+1.3		
Volvo	3.9	-1.3	11.6	-1.0		
Peterbilt	5.1	+1.3	9.4	-3.5		